5003 / 5004 Monthly Report of Transition Progress (per Settlement V.C.1) For the Month of September 2014

Liberty Utilities (Granite State Electric) Corp. and Liberty Utilities (EnergyNorth Natural Gas) Corp. d/b/a Liberty Utilities

### MONTHLY REPORT OF TRANSITION PROGRESS

For the Month of September 2014

5003 / 5004 Monthly Report of Transition Progress Attachment A – Supporting Detail (per Settlement V.C.1.b. (i-iv)) For the Month of September 2014

## ATTACHMENT A

### MONTHLY TRANSITION COSTS AND SUPPORTING DETAIL

Please see the following attachments:

- A.1 Transition Services Cost Report *Please see native format Excel worksheets*
- A.2 Transition Services Cost Report Supporting Detail *Please see native format Excel* worksheets (the most recent invoice provided by National Grid is September 2014)
- A.3 GSE and ENNG Monthly Transition Progress

		(A) (G) through (P)	(B)	( C) (A) + (B)	(D)	( E) (C) - (D)	(F) ( E) / (D)
	Transition Service		Total	Cost		Variar over/(under	
		Actual Billed	Estimated	Actual &	Original		
	Human Resources	To Date	Remaining	Estimated	Estimate	Amount	Percent
HR-1	Payroll Services	51,910.97					
HR-2	Employee Benefits	263,142.61					
HR-3 HR-4	Pension Administration Labor Relations Support	31,991.66 14,925.31					
HR-5	Staffing Support	2.55					
	Estimate	-					
		361,973.10	-	361,973.10	59,000.00	302,973.10	514%
	Financial Services						
Fin-1	Financial Reporting	397.87					
Fin-2 Fin-3	Accounting Consulting Financial Training Service	101,033.14					
Fin-4	Accounts Payable Processes	-					
Fin-5	Accounts Payable Consulting	-					
Fin-6	Cash Management	-					
Fin-7	Tax Consulting Services	5,883.68					
Fin-8 Fin-9	Property Tax Services Claims Handling/Investigation	13,591.19 731.39					
FIII-3	Estimate	-					
		121,637.27	-	121,637.27	163,000.00	(41,362.73)	-25%
	Operations						
Elec Ops-1	Planned Major Maintenance & Capital Construction	115,818.75					
Floc Onc. 3	Emergency Maintenance Engineering and Technical	0 754 05					
Elec Ops-2 Elec Ops-3	Services Field Crew Dispatching and Scheduling	9,751.95 5,105.04					
Elec Ops-4	Electric Engineering and Design	102,240.78					
Elec Ops-5	Resource and Workload Planning	46,537.74					
	Electric Feeder, Sub-Transmission and Substation Asset						
Elec Ops-6	Planning	123,062.17					
Flag One 7	Substation Maintenance Brograms/Substation Engineering	1 700 220 60					
Elec Ops-7 Elec Ops-8	Substation Maintenance Programs/Substation Engineering Vegetation Management	1,790,239.69 468.05					
Elec Ops-9	Customer Meter Support	25,197.46					
Elec Ops-10	Electric Meter Shop	10,678.08					
Elec Ops-11	Electric Lab (testing & calibration of tools, equipment and PPE)	3,283.89					
Elec Ops-12	Infrared (IR) Testing	-					
Elec Ops-13	Mapping & Records	20,290.92					
Elec Ops-14	Relay and Protection	79,708.66					
Elec Ops-15 Elec Ops-16	Codes and Standards Mutual Assistance	1,715.22 158,266.14					
Elec Ops-17 Elec Ops-18	Business Continuity Support and Emergency Logistics Electric Operations Miscellaneous	175,054.11 1,039,577.00					
	Estimate	-					
		3,706,995.65	-	3,706,995.65	3,952,000.00	(245,004.35)	-6%
	Energy Solutions Delivery & Efficiency						
ESD&E-1	Energy Efficiency Programs	49,750.12					
ESD&E-2	Sales/Support for Commercial, Industrial and Municipal Customers	1,015.62					
E3D&E-2	Estimate	-					
		50,765.74	-	50,765.74	-	50,765.74	0%
	Energy Control & Supply						
Energy Supply-1	Electric Network Control	314,722.29					
Energy Supply-2	Electric Load Forecasting	5,097.47					
Energy Supply-3 Energy Supply-4	Energy Procurement Services Energy Procurement Consulting	11,451.86 6,477.63					
Energy Supply-4 Energy Supply-5	Distributed Generation Services	742.09					
	Estimate	-					
		338,491.34	-	338,491.34	130,000.00	208,491.34	160%
	Project Management						
Project Mgt-1	Project Management Services	9,339.14					
Project Mgt-2	Cost Management Access Estimate	-					
		9,339.14		9,339.14	-	9,339.14	0%
	Health, Safety & Environment (HS&E)			.,		.,	
HS&E-1	HS&E Regulatory Monitoring, Reporting, Compliance, and Training	2,402.56					
HS&E-2	Health and Safety Field Support	5.22					
HS&E-3	Technical Training	0.00					
HS&E-4	Environmental Compliance	-					
HS&E-5	Environmental Field Support	841.87					
HS&E-6	Spill Control/Response	-					
HS&E-7 HS&E-8	Environmental Regulatory Support & Consultation Licenses, Permits and Orders	-					
	Estimate						

		(A)	(B)	( C)	(D)	( E)	(F)
		(G) through (P)		(A) + (B)		(C) - (D)	( E) / (D)
			Tota	Cost		Variar	
	Transition Service			· · · · ·		over/(under	) Original
		Actual Billed	Estimated	Actual &	Original		
		To Date	Remaining	Estimated	Estimate	Amount	Percent
	Security						
Security-1	Site Security Services	5.53					
Security-2	Security Consulting	-					
Security-3	NERC/NPCC- Reliability Compliance	-					
	Estimate	-					
		5.53	-	5.53	-	5.53	09
	Supply Chain and Inventory Management						
Supply-1	Supply Chain Management	62.93					
Supply-2	Materials Management System Support	-					
Supply-3	Supplier Contracts	9,927.84					
Supply-4	Access to Seller Warehouses	-					
Supply-5	Fleet Services	71,040.97					
	Estimate	-					
		81,031.74	-	81,031.74	15,000.00	66,031.74	440%
	Customer Services Support						
Customer Svc-1	Call Center Operations	634,719.93					
Customer Svc-2	Meter Reading, Billing and Payment Processing	1,402,201.59					
Customer Svc-3	Collections Process Support	41,042.92					
Customer Svc-4	New Business Administration	220,110.53					
Customer Svc-5	Revenue Protection/Diversion & Investigation	-					
Customer Svc-6	Customer Data Migration	604.74					
Customer Svc-7	Meter Data Services Support	131,710.92					
	Estimate	-					
		2,430,390.62	-	2,430,390.62	3,939,000.00	(1,508,609.38)	-389
	Regulatory Support						
Reg-1	Regulatory Support - General	54,849.69					
Reg-2	Regulatory Reporting	22,031.73					
-	Estimate	-					
		76,881.42	-	76,881.42	45,000.00	31,881.42	719
	Records Management				-,		
Records-1	Identification of Books and Records	-					
Records-2	Separation and Transfer of Books and Records	-					
	Estimate	-					
		-	-	-	-	-	09
	IT Transition Services						
IT-1	Business Application Services	1,059,410.70					
IT-2	Collaboration Services (E-Mail)	0.03					
IT-3	Data Centers	113,023.90					
IT-4	Client Services	128,084.46					
IT-5	Contracts and Licenses	547,484.99					
IT-6	Infrastructure Services	379,752.98					
IT-7	Networking Support	156,675.73					
IT-8	IS Energy Management Systems (EMS)	136,859.84					
IT-9	Security Services	459.14					
	Estimate	439.14					
		\$ 2,521,751.77		\$ 2,521,751.77	\$ 1,409,000.00	\$ 1,112,751.77	79%
		\$ 9,702,512.99	ć	\$ 9,702,512.99	\$ 9,762,000.00	\$ (59,487.01)	-19

Capital Charges Included in above actual bills	

Elec Ops-7	Substation Maintenance Programs/Substation Engineering	1,253,160.01	-				
		1,253,160.01	-	\$ 1,253,160.01	\$-	\$ 1,253,160.0	1 -

<b></b>		(AC)	(AD)				(AE)
	Transition Consist			Cost	t		
	Transition Service	(actual) May-14	(actual) Jun-14	(actual) Jul-14	(actual) Aug-14	(actual) Sep-14	Total Actual & Est.
	Human Resources						
HR-1	Payroll Services	-	-	-	-	-	51,910.97
HR-2 HR-3	Employee Benefits Pension Administration	-	-	-	-	-	263,142.61 31,991.66
HR-4	Labor Relations Support	-	-	-		-	14,925.31
HR-5	Staffing Support	-	-	-	-	-	2.55
THE S	Estimate	-	-	-	-	-	-
		-	-	-	-	-	361,973.10
	Financial Services						· · · ·
Fin-1	Financial Reporting	-	-	-	-	-	397.87
Fin-2	Accounting Consulting	2,292.12	3,174.83	3,699.04	2,483.13	1,782.76	101,033.14
Fin-3	Financial Training Service	-	-	-	-	-	-
Fin-4	Accounts Payable Processes	-	-	-	-	-	-
Fin-5	Accounts Payable Consulting	-	-	-	-	-	-
Fin-6	Cash Management	-	-	-	-	-	-
Fin-7	Tax Consulting Services	-	-	-	-	-	5,883.68
Fin-8	Property Tax Services	-	-	-	-	-	13,591.19
Fin-9	Claims Handling/Investigation	-	-	-	-	-	731.39
	Estimate	- 2,292.12	3,174.83	- 3,699.04	2,483.13	- 1,782.76	121,637.27
	Operations	2,292.12	5,174.83	5,099.04	2,403.13	1,782.70	121,037.27
Elec Ops-1	Planned Major Maintenance & Capital Construction	-	-	-	-	-	115,818.75
	Emergency Maintenance Engineering and Technical						,010.75
Elec Ops-2	Services	1,298.36	-	1,812.48	5,129.41	919.24	9,751.95
Elec Ops-3	Field Crew Dispatching and Scheduling	569.41	-	-	-	-	5,105.04
Elec Ops-4	Electric Engineering and Design	-	-	-	1,231.07	14,070.37	102,240.78
Elec Ops-5	Resource and Workload Planning	-	-	-	-	-	46,537.74
	Electric Feeder, Sub-Transmission and Substation Asset						
Elec Ops-6	Planning	418.75	7,049.67	1,974.75	1,975.40	782.34	123,062.17
Elec Ops-7	Substation Maintenance Programs/Substation Engineering	4,048.82	475.54	3,284.22	1,111.77	65.08	1,790,239.69
Elec Ops-8	Vegetation Management	-	-	-	-	-	468.05
Elec Ops-9	Customer Meter Support	-	-	-	-	-	25,197.46
Elec Ops-10	Electric Meter Shop	-	-	-	-	-	10,678.08
	Electric Lab (testing & calibration of tools, equipment and						
Elec Ops-11	PPE)	-	-	-	-	-	3,283.89
Elec Ops-12	Infrared (IR) Testing	-	-	-	-	-	-
Elec Ops-13	Mapping & Records	396.99	295.27	-	693.21	17.15	20,290.92
Elec Ops-14	Relay and Protection Codes and Standards	4,983.56	3,988.57	- 608.17	461.36	-	79,708.66
Elec Ops-15 Elec Ops-16	Mutual Assistance	-		-		-	158,266.14
Liec Ops-10				-	-	-	130,200.14
Elec Ops-17	Business Continuity Support and Emergency Logistics	-	-	-	-	-	175,054.11
Elec Ops-18	Electric Operations Miscellaneous	82,241.10	44,338.38	15,625.49	1,495.79	8,480.98	1,039,577.00
	Estimate	-	-	-	-	-	-
		93,956.99	56,147.43	23,305.11	12,098.01	24,335.16	3,706,995.65
	Energy Solutions Delivery & Efficiency						
ESD&E-1	Energy Efficiency Programs	-	-	-	-	-	49,750.12
	Sales/Support for Commercial, Industrial and Municipal						
ESD&E-2	Customers	-	-	-	-	-	1,015.62
	Estimate	-	-	-	-	-	-
		-	-	-	-	-	50,765.74
	Energy Control & Supply						
Energy Supply-1	Electric Network Control	11,014.79	16,966.80	10,727.30	13,373.13	-	314,722.29
Energy Supply-2	Electric Load Forecasting	-	-	-	-	-	5,097.47
Energy Supply-3	Energy Procurement Services	-	-	-	-	-	11,451.86
Energy Supply-4	Energy Procurement Consulting	-	-	-	-	-	6,477.63
Energy Supply-5	Distributed Generation Services Estimate	-	-	-	-	-	742.09
		- 11,014.79	- 16,966.80	- 10,727.30	- 13,373.13	-	- 338,491.34
	Project Management	11,014.79	10,500.80	10,727.30	13,373.13	-	550,451.54
Project Mgt-1	Project Management Services	-	-	-	-	-	9,339.14
Project Mgt-2	Cost Management Access	-	-	-	-	-	
,	Estimate	-	-	-	-	-	-
		-	-	-	-	-	9,339.14
	Health, Safety & Environment (HS&E)						
	HS&E Regulatory Monitoring, Reporting, Compliance, and						
HS&E-1	Training	-	-	-	-	-	2,402.56
HS&E-2	Health and Safety Field Support	-	-	-	-	-	5.22
HS&E-3	Technical Training	-	-	-	-	-	0.00
HS&E-4	Environmental Compliance	-	-	-	-	-	-
HS&E-5	Environmental Field Support	-	-	-	-	-	841.8
HS&E-6	Spill Control/Response	-	-	-	-	-	-
HS&E-7	Environmental Regulatory Support & Consultation	-	-	-	-	-	-
HS&E-8	Licenses, Permits and Orders	-	-	-	-	-	-
	Estimate	-	-	-	-	-	-
			-		-	-	3,249.6

		(AC)	(AD)				(AE)					
	Transition Service		Cost									
	Transition service	(actual) May-14	(actual) Jun-14	(actual) Jul-14	(actual) Aug-14	(actual) Sep-14	Total Actual & Est.					
	Security				Ť							
Security-1	Site Security Services	-	-	-	-	-	5.53					
Security-2	Security Consulting	-	-	-	-	-	-					
Security-3	NERC/NPCC- Reliability Compliance	-	-	-	-	-	-					
	Estimate	-	-	-	-	-	-					
		-	-	-	-	-	5.53					
	Supply Chain and Inventory Management											
Supply-1	Supply Chain Management	-	-	-	-	-	62.93					
Supply-2	Materials Management System Support				-							
Supply-3	Supplier Contracts	-	-	-	-	-	9.927.84					
Supply-5	Access to Seller Warehouses	-	-	-	-	-	-					
Supply-4 Supply-5	Fleet Services	-	-	-	-	-	71,040.97					
Subbilit-2	Estimate			-	-	-	/1,040.3/					
	Listinate		-	-	-	-	81,031.74					
	Customer Services Support	-	-	-	-	-	01,031.74					
Customer Svc-1	Call Center Operations	26,385.30	24,316.61	26,480.19	3,172.04	5,220.73	634,719.93					
Customer Svc-1	Meter Reading, Billing and Payment Processing	23,266.62	45,975.91	82,910.34	30,520,40	4,448.36	1,402,201.59					
		23,200.02	45,975.91	82,910.54			, ,					
Customer Svc-3	Collections Process Support	-	-	-	-	-	41,042.92					
Customer Svc-4	New Business Administration	2,020.36	10,785.63	(7,806.83)	(200.80)	266.21	220,110.53					
Customer Svc-5	Revenue Protection/Diversion & Investigation	-	-	-	-	-	-					
Customer Svc-6	Customer Data Migration	-	-	-	-	-	604.74					
Customer Svc-7	Meter Data Services Support	5,663.75	2,745.44	3,376.73	3,045.87	2,194.60	131,710.92					
	Estimate	-	-	-	-	-	-					
		57,336.03	83,823.59	104,960.43	36,537.51	12,129.90	2,430,390.62					
	Regulatory Support											
Reg-1	Regulatory Support - General	170.99	-	-	140.72	-	54,849.69					
Reg-2	Regulatory Reporting	-	-	-	-	-	22,031.73					
	Estimate	-	-	-	-	-	•					
		170.99	-	-	140.72	-	76,881.42					
	Records Management											
Records-1	Identification of Books and Records	-	-	-	-	-	-					
Records-2	Separation and Transfer of Books and Records	-	-	-	-	-	-					
	Estimate	-	-	-	-	-	-					
		-	-	-	-	-	-					
	IT Transition Services											
IT-1	Business Application Services	3,311.41	211,502.75	85,633.18	114,614.97	544.51	1,059,410.70					
IT-2	Collaboration Services (E-Mail)	-	-	-	-	-	0.03					
IT-3	Data Centers	2,437.25	2,440.06	5,150.82	2,297.89	1,343.89	113,023.90					
IT-4	Client Services	4,986.08	1,548.65	3,585.60	6,019.03	-	128,084.46					
IT-5	Contracts and Licenses	17,465.20	35,228.06	39,046.57	11,435.30	4,703.75	547,484.99					
IT-6	Infrastructure Services	37,151.62	28,053.00	(56,094.39)	(5,834.11)	54,972.09	379,752.98					
IT-7	Networking Support	(26.81)	138.57	40,516.63	4,879.02	(4,698.32)	156,675.73					
IT-8	IS Energy Management Systems (EMS)	5,627.01	12,917.58	3,606.05	3,394.17	(2,824.98)	136,859.84					
IT-9	Security Services	-	-	-	-	-	459.14					
	Estimate	-	-	-	-	-	-					
		\$ 70,951.76	\$ 291,828.67	\$ 121,444.46	\$ 136,806.27	\$ 54,040.94	\$ 2,521,751.77					
		\$ 235,722.68	\$ 451,941.32	\$ 264,136.34	\$ 201,438.77	\$ 92,288.76	\$ 9,702,512.99					

	Capital Charges Included in above actual bills				
Elec Ops-7	Substation Maintenance Programs/Substation Engineering				1,253,160.01
					-
		-	-		1.253.160.01

		(A) (G) through (P)	(B)	( C) (A) + (B)	(D)	( E) (C) - (D)	(F) ( E) / (D)
	Transition Service		Total	Cost		Varia over/(unde	
	Transition Service	Actual Billed	Estimated	Actual &	Original	over/(unde	
		To Date	Remaining	Estimated	Estimate	Amount	Percent
110.4	Human Resources	14 601 64					
HR-1 HR-2	Payroll Services	14,691.64 95,625.38					
HR-2 HR-3	Employee Benefits Pension Administration	34,303.83					
HR-4	Labor Relations Support	3,629.16					
HR-5	Staffing Support	0.46					
	Estimate	-					
		148,250.47	-	148,250.47	68,000.00	80,250.47	118%
	Financial Services				·		
Fin-1	Financial Reporting	37,909.00					
Fin-2	Accounting Consulting	79,179.95					
Fin-3	Financial Training Service	-					
Fin-4	Accounts Payable Processes	-					
Fin-5	Accounts Payable Consulting	-					
Fin-6	Cash Management	-					
Fin-7	Tax Consulting Services	140.61					
Fin-8	Property Tax Services	9,508.54					
Fin-9	Claims Handling/Investigation	10.55					
	Estimate	-					
		126,748.64	-	126,748.64	294,000.00	(167,251.36)	-57%
	Operations						
C 0 1	Network Christians Compared as 101 1144 (1944)	20 0 0 7					
Gas Ops-1	Network Strategy Support and Planned Major Maintenance	36,646.72					
Gas Ops-2	Operations Regulatory Support	5,516.88					
Gas Ops 2	Emorgonou Maintonanco Engineering 9 Technical Comisso	40 670 64					
Gas Ops-3 Gas Ops-4	Emergency Maintenance Engineering & Technical Services	49,670.61 8.65					
Gas Ops-4 Gas Ops-5	Gas Field Crew Dispatching and Scheduling						
	Mandated Programs, including Leak Survey Support	13,871.73 226,178.75					
Gas Ops-6 Gas Ops-7	Maps & Records LNG Compliance and Training	- 226,178.75					
Gas Ops-8	Gas Engineering and Design	70,944.37					
Gas Ops-9	Quality Assurance/Analysis & Process Improvement	14,272.61					
Gas Ops-10	Gas Support Services/Workload Planning	19,685.14					
Gas Ops-10 Gas Ops-11	Gas Meter Operations/Meter Shop	127,916.68					
Gas Ops-12	Customer Meter Support	15,081.42					
Gas Ops-12 Gas Ops-13	Gas Reliability Planning	16,577.40					
083 003-13	Gas Kellability Flamming	10,577.40					
Gas Ops-14	System Integrity, Asset Replacement, & Corrosion Control	336,321.23					
Gas Ops-15	Codes and Standards	11,662.95					
Gas Ops-16	Ops Misc	40,192.31					
Gas Ops-17	Mutual Assistance - Gas Emergencies	-					
	Estimate	-					
		984,547.44	-	984,547.44	5,376,000.00	(4,391,452.56)	-82%
	Energy Solutions Delivery & Efficiency						
ESD&E-1	Energy Efficiency Programs	41,410.52					
	Sales/Support for Commercial, Industrial and Municipal						
ESD&E-2	Customers	70,952.05					
	Estimate	-					
		112,362.56	-	112,362.56	77,000.00	35,362.56	46%
	Gas Control & Procurement						
Gas Supply-1	Gas Control	424,832.84					
Gas Supply-2	Gas Procurement Services - General	390,985.82					
Gas Supply-3	Energy Transactions	(264,738.52)					
Gas Supply-4	Gas Load Forecasting	55,112.15					
Gas Supply-5	Gas Procurement Consulting	-					
Gas Supply-6	Gas Procurement Miscellaneous	-					
	Estimate	-					
		606,192.29	-	606,192.29	0.00	606,192.29	60619229137%
	Project Management						
Project Mgt-1	Project Management Services	5,488.17					
Project Mgt-2	Cost Management Access	2,979.29					
	Estimate	-		0.467.46	0.00	0.467.45	0467454000
	Health, Safety & Environment (HS&E)	8,467.46	-	8,467.46	0.00	8,467.45	846745499%
	Health, Safety & Environment (HS&E) HS&E Regulatory Monitoring, Reporting, Compliance, and						
HS&E-1	Training	2,153.73					
HS&E-1 HS&E-2	Health and Safety Field Support	495.18					
HS&E-3	Technical Training	455.10					
HS&E-4	Environmental Compliance	22.50					
HS&E-5	Site Investigation and Remediation	23,540.17					
	Environmental Field Support	152.50					
	Entre of the cital field support						
HS&E-6 HS&F-7	Snill Control/Response						
HS&E-7	Spill Control/Response Environmental Regulatory Support & Consultation						
HS&E-7 HS&E-8	Environmental Regulatory Support & Consultation						
HS&E-7		-					

			A)	(B)		( C)	(D)	( E)	(F)
		(G) thr	ough (P)			(A) + (B)		(C) - (D)	( E) / (D)
	Transition Service			Tot	al Cost				ance er) Original
	Transition Service	Actus	l Billed	Estimated	1	Actual &	Original	over/(unu	
			Date	Remaining		stimated	Estimate	Amount	Percent
	Security			0					
Security-1	Site Security Services		30,120.42						
Security-2	Security Consulting		353.84						
·	Estimate		-						
			30,474.26	-		30,474.26		30,474.26	09
	Supply Chain and Inventory Management								
Supply-1	Supply Chain Management		76.43						
Supply-2	Materials Management System Support		319.78						
Supply-3	Supplier Contracts		-						
Supply-4	Access to Seller Warehouses	1	73,298.11						
Supply-5	Fleet Services		18,537.65						
,	Estimate								
		1	192,231.97	-		192,231.97	75,000.00	117,231.97	1569
	Customer Services Support		<u> </u>				,		
Customer Svc-1	Call Center Operations	0	986,943.60						
Customer Svc-2	Meter Reading, Billing and Payment Processing		351,471.18						
Customer Svc-3	Collections Process Support		5,667.94						
Customer Svc-4	New Business Administration		17,146.92						
Customer Svc-5	Revenue Protection/Diversion & Investigation		-						
Customer Svc-6	Customer Data Migration		-						
	Estimate		-						
		1.8	361,229.65	-		1,861,229.65	6,570,000.00	(4,708,770.35)	-729
	Regulatory Support	_/-	,			_,,	-,	(1)	,
Reg-1	Regulatory Support - General		94,699.03						
Reg-2	Regulatory Reporting		74,606.51						
	Estimate		-						
		1	169,305.54	-		169,305.54	156,000.00	13,305.54	99
	Records Management								
Records-1	Identification of Books and Records								
Records-2	Separation and Transfer of Books and Records		-						
	Estimate		-						
	Lotinote		-	-		-	48,000.00	(48,000.00)	-1009
	IT Transition Services						10,000100	(10,000.007	1007
IT-1	Business Application Services	0	957,656.58						
IT-2	Collaboration Services (E-Mail)	1	(3,134.26)		1			1	
IT-3	Data Centers		58,437.24						
IT-4	Client Services		43,521.79		1			1	
IT-5	Contracts and Licenses		327,456.16		1				
IT-6	Infrastructure Services		246,156.02						
IT-7	Networking Support		16,701.68						
IT-8	IS Energy Management Systems (EMS)		55,724.98		1			1	
IT-9	Security Services		8,891.95		1				
	Estimate		8,891.93						
		\$ 1.8	311,412.13	-	\$	1,811,412.13	\$ 2,817,000.00	\$ (1,005,587.87)	-365
			077,586.50 \$	- \$ -		6,077,586.50	\$ 2,817,000.00		-619

	Capital Charges Included in above actual bills						
IT-1	Business Application Services	441,110.00			-		
		441,110.00	-	\$ 441,110.0	-	\$ 441,110.00	

ŀ		(AC) (AD)							
				Co	ost				
	Transition Service	(actual)	(actual)	(actual)	(actual	(actual)	Total		
	Human Resources	May-14	Jun-14	Jul-14	Aug-14	Sep-14	Actual & Est.		
HR-1	Payroll Services	-	-	-	-	-	14,691.64		
HR-2	Employee Benefits	-	-	-	-	-	95,625.38		
HR-3	Pension Administration	-	-	-	-	-	34,303.83		
HR-4	Labor Relations Support	-	-	-	-	-	3,629.16		
HR-5	Staffing Support Estimate	-	-		-	-	0.46		
	Listinate	-	-	-	-	-	148,250.47		
	Financial Services								
Fin-1	Financial Reporting	-	-	-	-	-	37,909.00		
Fin-2	Accounting Consulting	2,292.12	3,056.16	3,565.52	2,483.13	1,782.76	79,179.95		
Fin-3	Financial Training Service	-	-	-	-	-	-		
Fin-4 Fin-5	Accounts Payable Processes Accounts Payable Consulting	-	-	-	-	-	-		
Fin-6	Cash Management	-	-	-	-	-	-		
Fin-7	Tax Consulting Services	-	-	-	-	-	140.61		
Fin-8	Property Tax Services	-	-	-	-	-	9,508.54		
Fin-9	Claims Handling/Investigation	-	-	-	-	-	10.55		
	Estimate	-	-	-	-	-	-		
	Operations	2,292.12	3,056.16	3,565.52	2,483.13	1,782.76	126,748.64		
Gas Ops-1	Network Strategy Support and Planned Major Maintenance	-	-	-	-	-	36,646.72		
Gas Ops-2	Operations Regulatory Support	-	-	-	-	-	5,516.88		
Gas Ops-3	Emergency Maintenance Engineering & Technical Services	-	-	-	-	-	49,670.61		
Gas Ops-4	Gas Field Crew Dispatching and Scheduling	-	-	-	-	-	8.65		
Gas Ops-5 Gas Ops-6	Mandated Programs, including Leak Survey Support Maps & Records	- 18,124.97	4,493.94	- 982.81	-	-	13,871.73 226,178.75		
Gas Ops-7	LNG Compliance and Training	-	-	-	-	-	-		
Gas Ops-8	Gas Engineering and Design	-	-	-	-	-	70,944.37		
Gas Ops-9	Quality Assurance/Analysis & Process Improvement	-	-	-	-	-	14,272.61		
Gas Ops-10	Gas Support Services/Workload Planning	-	-	-	-	-	19,685.14		
Gas Ops-11	Gas Meter Operations/Meter Shop	-	-	-	-	-	127,916.68		
Gas Ops-12 Gas Ops-13	Customer Meter Support Gas Reliability Planning	- 50.40	- 818.44	-	-	-	15,081.42 16,577.40		
083 003-13		50.40	810.44	_			10,577.40		
Gas Ops-14	System Integrity, Asset Replacement, & Corrosion Control	-	-	-	-	-	336,321.23		
Gas Ops-15	Codes and Standards	-	-	-	-	-	11,662.95		
Gas Ops-16	Ops Misc	314.68	315.57	(162.91)	315.95	(265.70)	40,192.31		
Gas Ops-17	Mutual Assistance - Gas Emergencies	-	-	-	-	-	-		
	Estimate	- 18,490.05	5,627.95	- 819.90	315.95	(265.70)	984,547.44		
	Energy Solutions Delivery & Efficiency	10,150.05	5,027.055	015150	515155	(2001/07)	50 1,5 1711		
ESD&E-1	Energy Efficiency Programs	-	-	-	-	-	41,410.52		
	Sales/Support for Commercial, Industrial and Municipal								
ESD&E-2	Customers	-	-	-	-	-	70,952.05		
	Estimate	-	-	-	-	-	-		
	Gas Control & Procurement	-	-	-	-	-	112,362.56		
Gas Supply-1	Gas Control	13,930.08	16,183.49	14,385.75	18,550.75	(7,769.87)	424,832.84		
Gas Supply-2	Gas Procurement Services - General	-	-	-	-	-	390,985.82		
Gas Supply-3	Energy Transactions	-	-	-	-	-	(264,738.52)		
Gas Supply-4	Gas Load Forecasting	1,297.67	520.31	3,368.95	3,631.60	2,500.03	55,112.15		
Gas Supply-5	Gas Procurement Consulting	-	-	-	-	-	-		
Gas Supply-6	Gas Procurement Miscellaneous Estimate	-	-	-	-	-	-		
	Estimate	- 15,227.75	16,703.80	17,754.70	22,182.35	(5,269.84)	606,192.29		
	Project Management	10,227.770	20,705100	1,,,,,,,,,,,,,,,,,,,,,,,,,,,,,,,,,,,,,,	22,102.00	(3)2031017	000,192.29		
Project Mgt-1	Project Management Services	-	-	-	-	-	5,488.17		
Project Mgt-2	Cost Management Access	-	-	-	-	-	2,979.29		
	Estimate	-	-	-	-	-			
	Haalth Cafaty 9 Environment (UCOC)	-	-	-	-	-	8,467.46		
	Health, Safety & Environment (HS&E) HS&E Regulatory Monitoring, Reporting, Compliance, and								
HS&E-1	Training	-	-	-	-	-	2,153.73		
HS&E-2	Health and Safety Field Support	-	-	-	-	-	495.18		
HS&E-3	Technical Training	-	-	-	-	-	-		
HS&E-4	Environmental Compliance	-	-	-	-	-	22.50		
HS&E-5	Site Investigation and Remediation	-	-	-	-	-	23,540.17		
HS&E-6	Environmental Field Support	-	-	-	-	-	152.50		
		-	-	-	-	-	-		
HS&E-7	Spill Control/Response				1	i			
HS&E-7 HS&E-8	Environmental Regulatory Support & Consultation	-	-	-	-	-	-		
HS&E-7						-	-		

		(AC)		(AD)				(AE)			
	Transition Service		Cost								
	Transition Service	(actua	I)	(actual)	(actual)	(actual	(actual)	Total			
		May-1	4	Jun-14	Jul-14	Aug-14	Sep-14	Actual & Est.			
	Security										
Security-1	Site Security Services		-	-	-	-	-	30,120.42			
Security-2	Security Consulting		-	-	-	-	-	353.84			
	Estimate		-	-	-	-	-	-			
			-	-	-	-	-	30,474.26			
	Supply Chain and Inventory Management										
Supply-1	Supply Chain Management		-	-	-	-	-	76.43			
Supply-2	Materials Management System Support		-	-	-	-	-	319.78			
Supply-3	Supplier Contracts		-	-	-	-	-	-			
Supply-4	Access to Seller Warehouses		-	-	-	-	-	173,298.11			
Supply-5	Fleet Services		-	-	-	-	-	18,537.65			
	Estimate		-	-	-	-	-	-			
			-	-	-	-	-	192,231.97			
	Customer Services Support										
Customer Svc-1	Call Center Operations		-	-	-	-	-	986,943.60			
Customer Svc-2	Meter Reading, Billing and Payment Processing		711.66	691.34	665.16	471.96	395.82	851,471.18			
Customer Svc-3	Collections Process Support		-	-	-	-	-	5,667.94			
Customer Svc-4	New Business Administration		95.19	82.87	101.03	84.60	82.02	17,146.92			
Customer Svc-5	Revenue Protection/Diversion & Investigation		-	-	-	-	-	-			
Customer Svc-6	Customer Data Migration		-	-	-	-	-	-			
	Estimate		-	-	-	-	-	-			
			806.85	774.21	766.19	556.56	477.84	1,861,229.65			
	Regulatory Support										
Reg-1	Regulatory Support - General		-	-	-	-	-	94,699.03			
Reg-2	Regulatory Reporting		-	-	-	-	-	74,606.51			
	Estimate		-	-	-	-	-	-			
			-	-	-	-	-	169,305.54			
	Records Management										
Records-1	Identification of Books and Records		-	-	-	-	-	-			
Records-2	Separation and Transfer of Books and Records		-	-	-	-	-	-			
	Estimate		-	-	-	-	-	-			
			-	-	-	-	-	-			
	IT Transition Services										
IT-1	Business Application Services	(4	,776.45)	7,190.90	(179.86)	(2,951.74)	(3,386.39)	957,656.58			
IT-2	Collaboration Services (E-Mail)		-	-	-	-	(3,134.34)	(3,134.26			
IT-3	Data Centers		507.95	507.92	591.20	4,043.89	-	58,437.24			
IT-4	Client Services		-	-	-	-	-	43,521.79			
IT-5	Contracts and Licenses		,702.22	321.96	620.15	5,683.34	(5,355.12)	327,456.16			
IT-6	Infrastructure Services		,632.69)	17,795.64	(18,660.59)	(1,340.13)	6,961.85	246,156.02			
IT-7	Networking Support		,096.28)	-	6,954.59	909.33	(673.76)	116,701.68			
IT-8	IS Energy Management Systems (EMS)	3	,421.98	2,572.92	(859.36)	(1.61)	(797.81)	55,724.98			
IT-9	Security Services		-	-	-	-	-	8,891.95			
	Estimate	\$ 10	-	- 28,389.34	- \$ (11,533.87)	- \$ 6,343.08	- \$ (6,385.57)	\$ 1,811,412.13			
			,126.73 \$								

Capital Charges Included in above actual bills								
IT-1	Business Application Services						441,110.00	
							-	
		-	-				441,110.00	

Fleet Services
Supply Chain & Inventory

Call Center Ops

Salem, NH

Initial Billing for Transition Services Activity:

Final Billing for Transition Services Activity:

September 2014 . August 2014

5,220.73

5,220.73

							1	
TSA Name	Granite State	r Month Adjustm Energy North	Total	Granite State	Initial Billing Energy North	Total	Invoice Total	
Payroll	-	-	-	-	-	-	-	
Employee Benefits	-	-	-	-	-	-	-	
Pension Administration	-	-	-	-	-	-	-	
Labor Relations	-	-	-	-	-	-	-	
Staffing Support Human Resources	-	-	-	-	-	-	-	
Financial Reporting	-	-	-	-	-	-	-	
Accounting Consulting	-	-	-	1,782.76	1,782.76	3,565.52	3,565.52	
Financial Training Service	-	-	-	-	-	-	-	
Accounts Payable Processing	-	-	-	-	-	-	-	
Accounts Payable Consulting Cash Management	-	-	-	-	-	-	-	
Tax Consulting	-	-		-	-	-	-	
Property Tax Services	-	-	-	-	-	-	-	
Claims Handling /Investigation	-	-	-	-	-	-	-	
Finance	-	-	-	1,782.76	1,782.76	3,565.52	3,565.52	
Planned Major Mtnc	-	-	-	-	-	-	-	
Emergency Mtnc & Tech Svcs	-	-	-	919.24	-	919.24	919.24	
Field Crew Dispatch & Scheduling Electric Eng & Design	-	-		- 14,070.37	-	- 14,070.37	- 14,070.37	
Resource & Workload Planning	-		-	-	-	-	-	
Electric Fdr ,Sub T and Sub Asset Planning	-	-	-	782.34	-	782.34	782.34	
Sub Mtnc Programs /Engineering	-	-	-	65.08	-	65.08	65.08	
Vegetation Management	-	-	-	-	-	-	-	
Customer Meter Support	-	-	-	-	-	-	-	
Electric Meter Shop	-	-	-	-	-	-	-	
Electric Lab Infrared Testing	-	-		-	-	-	-	
Mapping & Records	-	-	-	17.15	-	- 17.15	17.15	
Relay & Protection	-	-	-	-	-	-	-	
Codes & Standards	-	-	-	-	-	-	-	
Mutual Assistance	-	-	-	-	-	-	-	
Business Continuity & Emergency Logistics	-	-	-	-	-	-	-	
Ops Miscellaneous Network Strategy & Planned Major Mtnc	-	-	-	8,480.98	-	8,480.98	8,480.98	
Operations Regulatory Support	-	-		-	-	-	-	
Emergency Mntc Engineering & Technical Svcs	-	-	-	-	-	-	-	
Mandated Programs, inc Leak Surveys	-	-	-	-	-	-	-	
LNG Compliance & Training	-	-	-	-	-	-	-	
Gas Engineering & Design	-	-	-	-	-	-	-	
QA/Analysis & Process Improvement	-	-	-	-	-	-	-	
Gas Support/Workload Planning	-	-	-	-	-	-	-	
Meter Ops/Meter Shop Reliability Planning	-	-	-	-	-	-	-	
System Integrity, Asset Replacement, & Corrosion Control	-	-	-	-	-	-	-	
Ops Misc	-	-	-	-	(265.70)	(265.70)	(265.70)	
Operations	-	-	-	24,335.16	(265.70)	24,069.46	24,069.46	
Energy Efficiency	-	-	-	-	-	-	-	
C&I Sales/Support	-	-	-	-	-	-	-	
Energy Solutions Delivery & Efficiency Network Control	-	-	-	-	-	-	-	
Load Forecasting	-	-	-	-	-	-	-	
Energy Procurement	-	-	-	-	-	-	-	
Energy Procurement Consulting	-	-	-	-	-	-	-	
Distributed Generation Svcs	-	-	-	-	-	-	-	
Gas Control	-	-	-	-	(7,769.87)	(7,769.87)	(7,769.87)	
Procurement Svcs General Energy Transactions	-	-	-	-	-	-	-	
Gas Load Foreecasting		-		-	2,500.03	2,500.03	2,500.03	
Procurement Consulting	-	-	-	-	-	-		
Procurement Svcs Misc	-	-	-	-	-	-	-	
Energy Control & Supply	-	-	-	-	(5,269.84)	(5,269.84)	(5,269.84)	
Project Mgmt Svcs	-	-	-	-	-	-	-	
Cost Mgmt	-	-	-	-	-	-	-	
Project Management HS&E Monitoring,Reporting Compliance & Training	-	-	-	-	-	-	-	
Health & Safety Fld Support	-	-		-	-	-	-	
Technical Training	-	-	-	-	-	-	-	
Environmental Compliance	-	-	-	-	-	-	-	
Environmetal Field Support	-	-	-	-	-	-	-	
SIR	-	-	-	-	-	-	-	
Spill Control Response	-	-	-	-	-	-	-	
Environmental Reg Support & Consultation Licenses, Permits & Orders	-	-	-	-	-	-	-	
Health, Safety & Environment	-	-	-	-	-	-	-	
Site Services	-	-	-	-	-	-	-	
Security Consulting	-	-	-	-	-	-	-	
NERC/NPCC Reg Compliance	-	-	-	-	-	-	-	
Security		-			-	-	-	
Supply Chain Mgmt Mat Mgmt System Support	-	-	-	-	-	-	-	
Supplier Contracts	-	-	-	-	-	-	-	
Warehouse Access	-	-	-	-	-	-	-	
Fleet Services	_	_	_			_		

5,220.73

### Attachment A.2 - Transition Services Cost Report Supporting Detail

Liberty Utilities 11 Northeastern Blvd Salem, NH

Final Billing for Transition Services Activity:

TSA Name

September 2014 August 2014					Date: Invoice #: Terms:	10/29/2014 800103412 Net 20
Prio	r Month Adjustn	nent		Initial Billing		
 Granite State	Energy North	Total	Granite State	Energy North	Total	Invoice Total
			4 4 4 9 2 0	395.82	4,844.18	4,844.18
-	-	-	4,448.36	595.62	4,044.10	4,044.10
-	-	-	4,448.36	-	4,044.10	4,844.18
			,		,	- 348.23

ISA Name	Granite State	Energy North	lotal	Granite State	Energy North	Iotal	Invoice Lotal
Meter Rdg, Billing & Payment Processing	-	-	-	4,448.36	395.82	4,844.18	4,844.18
Collections Support	-	-	-	-	-	-	-
New Business Admin	-	-	-	266.21	82.02	348.23	348.23
Revenue Protection	-	-	-	-	-	-	-
Customer Data Migration	-	-	-	-	-	-	-
Meter Data Services - Support	-	-	-	2,194.60	-	2,194.60	2,194.60
Customer Service	-	-	-	12,129.90	477.84	12,607.74	12,607.74
General	-	-	-	-	-	-	
Regulatory Reporting	-	-	-	-	-	-	-
Regulatory Support	-	-	-	-	-	-	-
Identification of Books & Records	-	-	-	-	-	-	-
Seperation & Transfer of Books & Records	-	-	-	-	-	-	-
Records Management	-	-	-	-	-	-	-
Business Applications	(25.23)	(4,269.12)	(4,294.35)	569.74	882.73	1,452.47	(2,841.88)
Collaboration Services	-	-	-	-	-	-	-
Data Centers	1,343.89	(3,134.34)	(1,790.45)	-	-	-	(1,790.45)
Client services	-	-	-	-	-	-	-
Contracts & Licenses	4,703.75	(5,355.12)	(651.37)	-	-	-	(651.37)
Infrastructure Services	(1,559.60)	(2,201.14)	(3,760.74)	56,531.69	9,162.99	65,694.68	61,933.94
Networking Support	(4,698.32)	(673.76)	(5,372.08)	-	-	-	(5,372.08)
EMS/SCADA	(2,824.98)	(797.81)	(3,622.79)	-	-	-	(3,622.79)
Security Services	-	-	-	-	-	-	-
IT	(3,060.49)	(16,431.29)	(19,491.78)	57,101.43	10,045.72	67,147.15	47,655.37
TOTAL	(3,060.49)	(16,431.29)	(19,491.78)	95,349.25	6,770.78	102,120.03	82,628.25

CHECK

### Please remit payments to the following:

	U.S. Mail
National Grid USA	
Misc Accounts Receivable	
300 Erie Boulevard West	
Syracuse, NY 13202	

Wire National Grid USA Bank: Bank of America ABA: 026009593 Acct# 000050020915

# Attachment A.3 – Monthly Transition Progress Liberty Utilities (Granite State Electric) Corp.

Liberty Utilities (Granite State Electric) Corp.							
	25%	50%	75%	100%			
Transition Service Group	MMYY	MMYY	MMYY	ΜΜΥΥ			
Human Resources			11/12	05/13			
Financial Services	02/13		11/13	09/14			
Operations	06/13	11/13		09/14			
Energy Solutions Delivery and Efficiency				09/14			
Energy Control and Supply	03/13 <sup>1</sup>	11/13 <sup>2</sup>	01/14 <sup>2</sup>	09/14 <sup>1</sup>			
	06/13 <sup>2</sup>			07/14 <sup>2</sup>			
Project Management		4/13		11/13			
Health Safety and Environment				11/12			
Security		05/13		04/14			
Supply Chain and Inventory Management		12/12	8/13	11/13			
Customer Services Support				09/14			
Regulatory Support				03/14			
Records Management				07/13			
IT Transition Services				09/14			

<sup>1</sup>Energy Procurement

<sup>2</sup>Operations

# Attachment A.3 – Monthly Transition Progress Liberty Utilities (EnergyNorth Natural Gas) Corp.

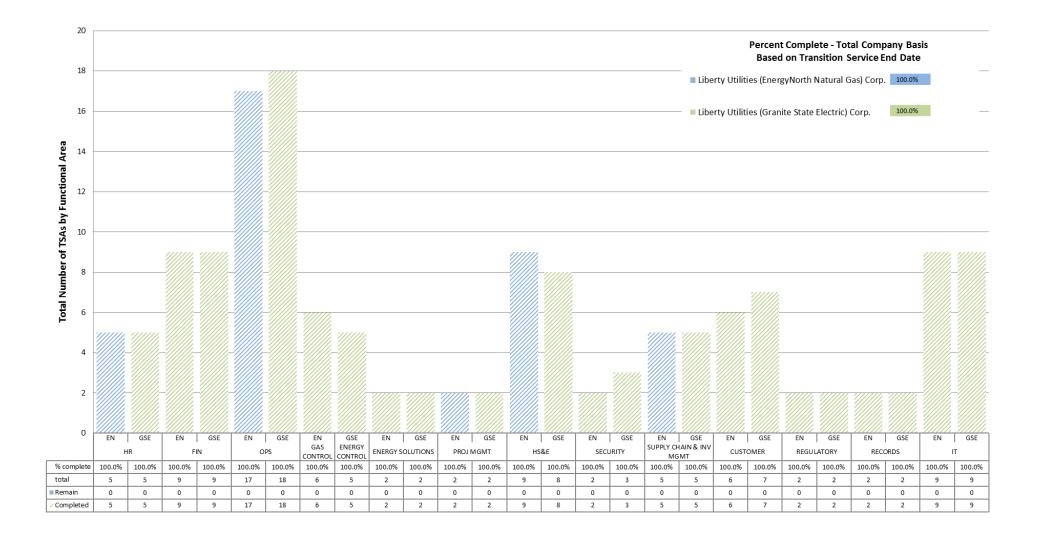
Liberty Utilities (EnergyNorth Natural Gas) Corp.							
	25%	50%	75%	100%			
Transition Service Group	MMYY	MMYY	MMYY	MMYY			
Human Resources			11/12	05/13			
Financial Services	02/13		11/13	09/14			
Operations	03/13	07/13	01/14	09/14			
Energy Solutions Delivery and Efficiency		12/13		05/14			
From Control and Supply	03/13 <sup>2</sup>	07/13 <sup>1</sup>	09/13 <sup>1</sup>	09/14 <sup>1</sup>			
Energy Control and Supply		07/13 <sup>2</sup>	01/14 <sup>2</sup>	07/14 <sup>2</sup>			
Project Management		12/12		11/13			
Health Safety and Environment			11/12	12/13			
Security				04/14			
Supply Chain and Inventory Management		12/12	8/13	11/13			
Customer Services Support			12/13	05/14			
Regulatory Support				03/14			
Records Management				07/13			
IT Transition Services				09/14			

<sup>1</sup>Energy Procurement

<sup>2</sup>Operations

5003 / 5004 Monthly Report of Transition Progress Attachment A – Supporting Detail (per Settlement V.C.1.b. (i-iv)) For the Month of September 2014

## Attachment A.3 – Monthly Transition Progress Percent TSAs Completed by Function



### ATTACHMENT B

### **IT STATUS REPORTS**

Please see the following attachments:

Attachment B.1 – IT Monthly Overall Status Information

Attachment B.2 – IT Monthly Reporting of Project and Application Status

Attachment B.3 – IT Change Request (as needed)

# Attachment B.1 - IT Monthly Overall Status Information

Nothing to report.

# Attachment B.2 – IT Monthly Reporting of Project and Application Status

Nothing to report.

# Attachment B.3 – IT Change Requests

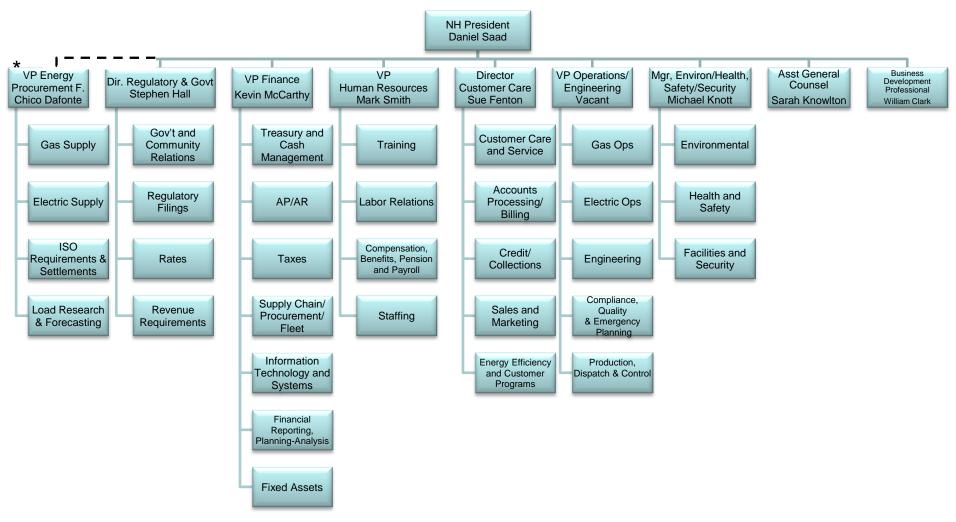
Nothing to report.

5003 / 5004 Monthly Report of Transition Progress Attachment C – Updated Structural Organizational Charts (per Settlement V.C.1.b. (vi)) For the Month of September 2014

# Attachment C – Updated Structural Organizational Charts

Please see attached.

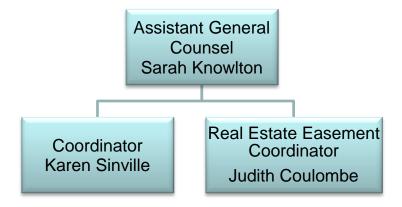
Attachment C - Updated Structural Organizational Chart



\*Given the shared services provided by the Energy Procurement Department to NH and other Liberty organizations, this department now reports to the Sr. VP of Operations, Liberty Utilities, with a dotted line reporting relationship to the NH President. No change in the services provided to NH, however, results from these reporting relationships.

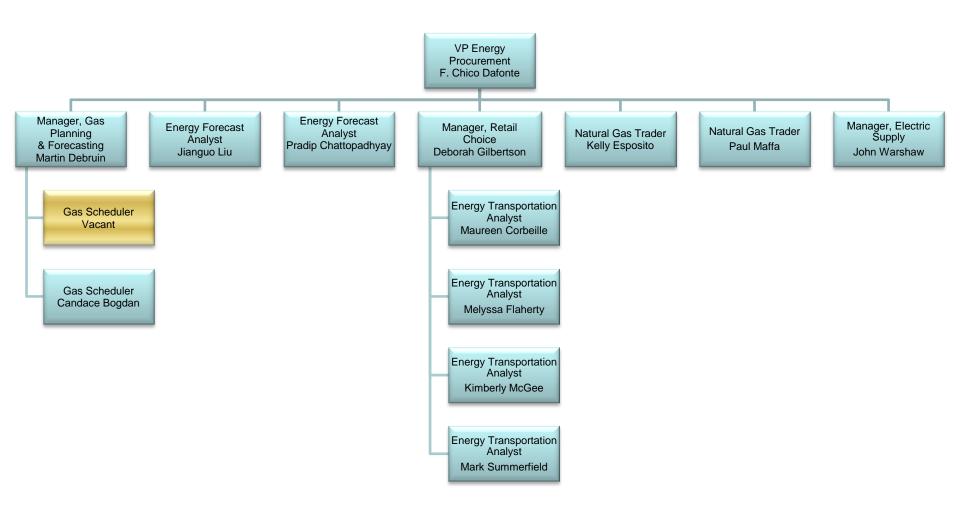


# Legal

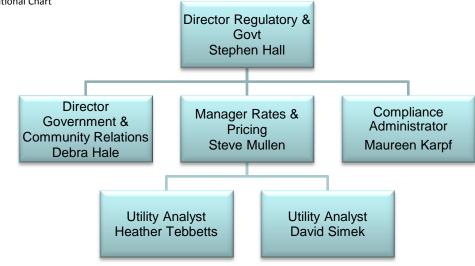




# **Energy Procurement NH**

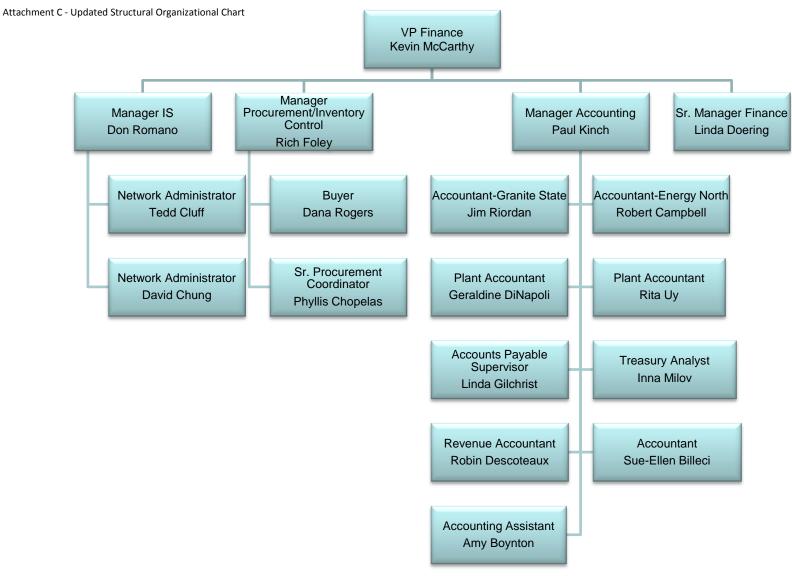


# Regulatory, Government, and Community Relations

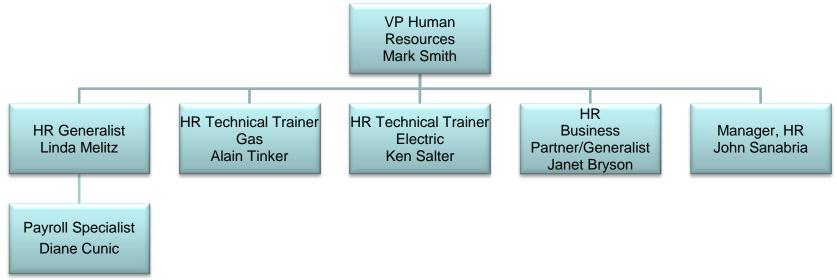




# Finance



# **Human Resources**

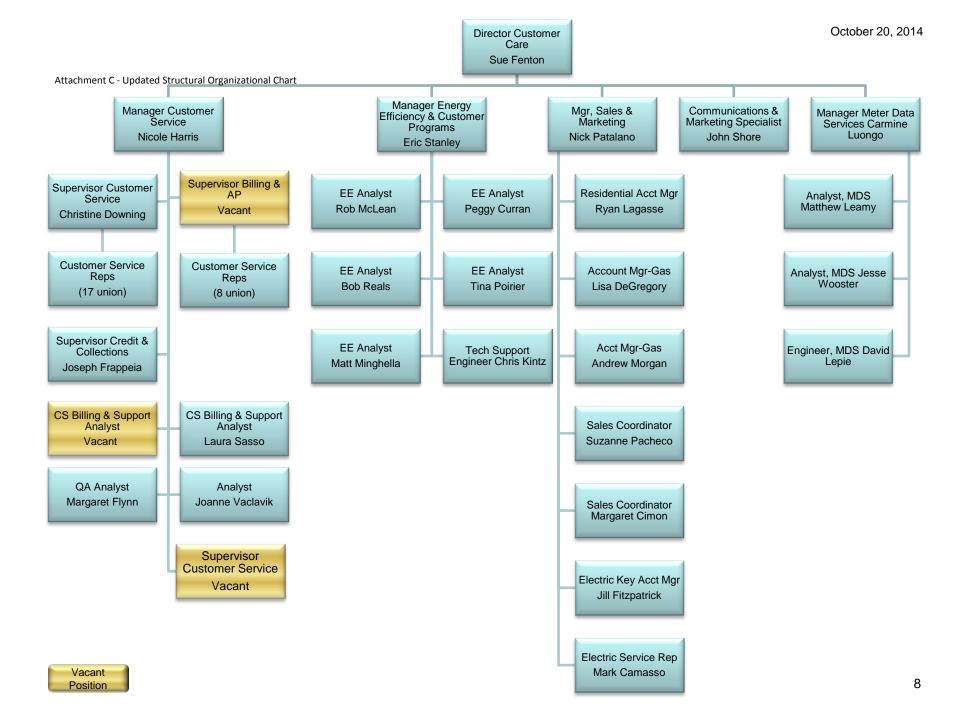




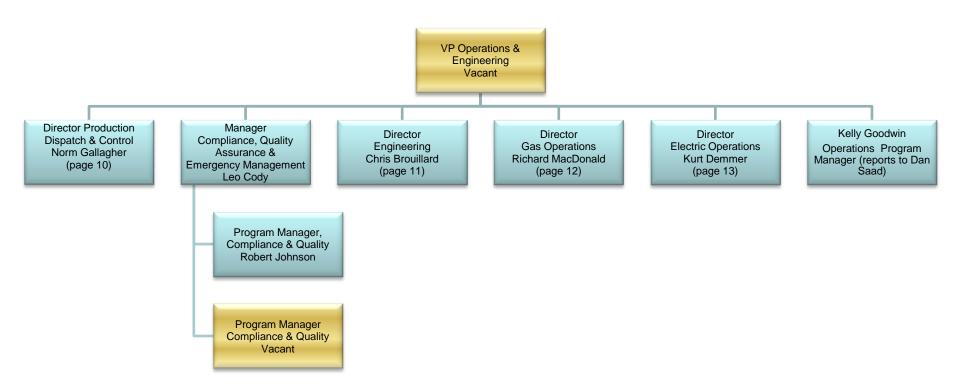
# **Environment, Health & Safety**





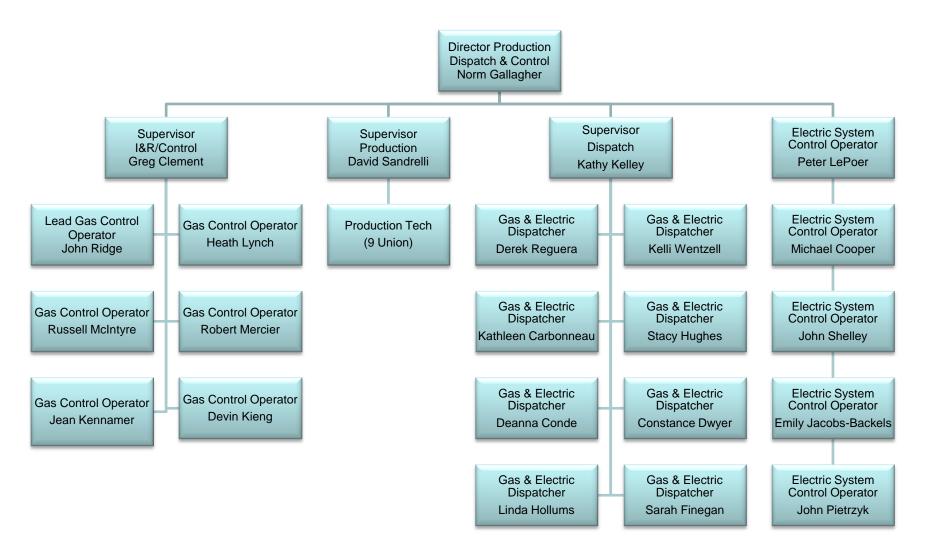


# Operations



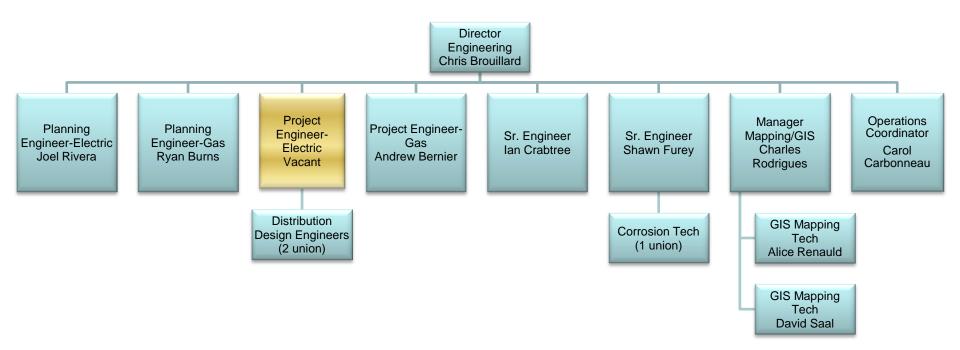


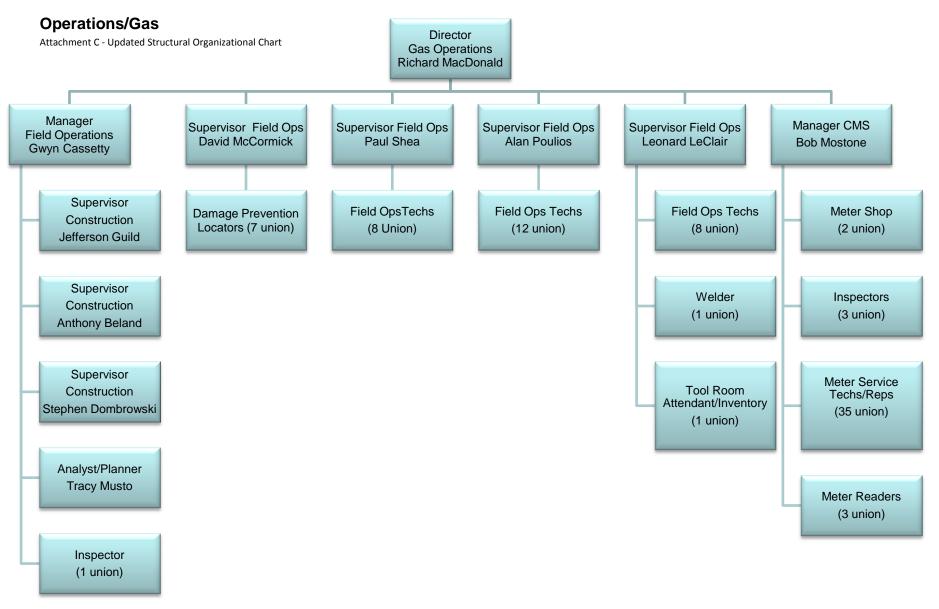
# **Operations/Production, Dispatch & Control**





# **Operations/Engineering**





# **Operations/Electric**

